

FACTSHEET

Marketing
Communication

31/03/2025

**EQUITY** 

### Key Information (Source: Amundi)

Net Asset Value (NAV): 93.83 ( USD ) NAV and AUM as of: 31/03/2025 Assets Under Management (AUM): 2,096.73 ( million USD )

ISIN code : **IE00016PSX47** Replication type : **Physical** 

Benchmark

100% MSCI WORLD ESG LEADERS SELECT 5%

**ISSUER CAP** 

### **Objective and Investment Policy**

The objective of this Sub-Fund is to track the performance of MSCI WORLD ESG LEADERS SELECT 5% Issuer Capped Index (the "Index"), and to minimize the tracking error between the net asset value of the Sub-Fund and the performance of the Index.

The Sub-Fund aims to achieve a level of tracking error of the Sub-Fund and its index that will not normally exceed 1%.

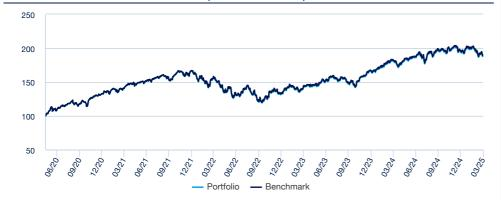
### Risk & Reward Profile (SRRI) (Source: Fund Admin)



The SRRI represents the risk and return profile as presented in the Key Investor Information Document (KIID). The lowest category does not imply that there is no risk. The SRRI is not guaranteed and may change over time.

### Returns (Source: Fund Admin) - Past performance does not predict future returns

### Performances from 15/05/2020 to 31/03/2025 (Source: Fund Admin)



# Risk indicators (Source: Fund Admin)

Higher risk, potentially higher rewards

	1 year	3 years	Inception to date *
Portfolio volatility	12.97%	16.18%	16.05%
Benchmark volatility	12.97%	16.16%	16.03%
Ex-post Tracking Error	0.04%	0.08%	0.10%
Sharpe ratio	-0.13	0.13	0.68

\* Volatility is a statistical indicator that measures an asset's variations around its average value. For example, market variations of +/- 1.5% per day correspond to a volatility of 25% per year. The higher the volatility, the higher the risk. The Tracking Error indicator measures the performance's difference between the fund and the benchmark

# Cumulative returns\* (Source: Fund Admin)

Since	<b>YTD</b> 31/12/2024	1 month 28/02/2025	3 months 31/12/2024	1 year 28/03/2024	3 years 31/03/2022	5 years	<b>Since</b> 15/05/2020
Portfolio	-2.99%	-4.54%	-2.99%	3.09%	21.31%	-	87.66%
Benchmark	-3.00%	-4.54%	-3.00%	3.07%	21.55%	-	88.99%
Spread	0.01%	0.01%	0.01%	0.02%	-0.24%	-	-1.33%

### Calendar year performance\* (Source: Fund Admin)

	2024	2023	2022	2021	2020
Portfolio	16.46%	25.29%	-20.03%	24.66%	-
Benchmark	16.43%	25.29%	-19.76%	24.94%	-
Spread	0.02%	0.00%	-0.27%	-0.28%	-

<sup>\*</sup> Source: Amundi. The above cover complete periods of 12 months for each calendar year. Past performance is no predictor of current and future results and does not guarantee future yield. Any losses or gains do not take into consideration any costs, commissions and fees incurred by the investor in the issue and buyout of the shares (e.g. taxes, brokerage fees or other commissions deducted by the financial intermediany). If performance is calculated in a currency other than the euro, any losses or gains generated can thereby be affected by exchange rate fluctuations (both upward and downward). The discrepancy accounts for the performance difference between the portfolio and the index.









### Meet the Team

### Index Data (Source : Amundi)

### **Description of the Index**

The Index is an equity index based on the MSCI World Index ("Parent Index"), representative of the large and mid-cap securities of the 23 developed countries and issued by companies that have the highest Environmental, Social and Governance (ESG) rating in each sector of the Parent Index. Equities comprised in the Index are selected by applying a combination of values based exclusions and a best-in-class selection process to companies in the Parent Index. The methodology aims to include the securities of companies with the highest ESG ratings making up 50% of the market capitalization in each Global Industry Classification Standard (GICS) sector of the Parent Index.

### Information (Source: Amundi)

Asset class : **Equity** Exposure : **International** 

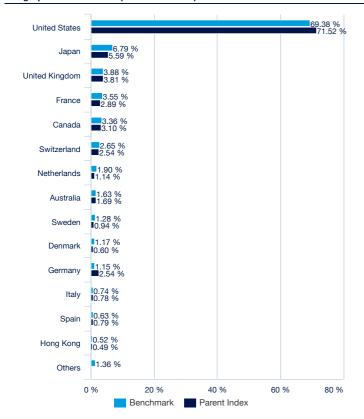
Holdings: 683

Top 10 benchmark holdings (source : Amundi)

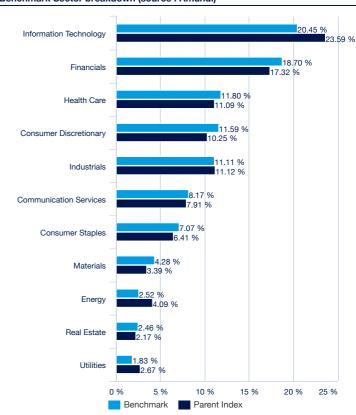
	% of assets (Index)	% assets (Parent index)
MICROSOFT CORP	4.96%	3.92%
NVIDIA CORP	4.22%	3.94%
ALPHABET INC CL A	2.42%	1.32%
TESLA INC	2.42%	1.12%
ELI LILLY & CO	2.11%	0.97%
ALPHABET INC CL C	2.09%	1.14%
VISA INC-CLASS A SHARES	1.88%	0.87%
MASTERCARD INC-CL A	1.41%	0.65%
PROCTER & GAMBLE CO/THE	1.26%	0.58%
HOME DEPOT INC	1.13%	0.52%
Total	23.91%	15.03%

Parent index: MSCI WORLD

### Geographical breakdown (Source: Amundi)



Benchmark Sector breakdown (source : Amundi)



Parent index : MSCI WORLD



Parent index: MSCI WORLD





### Socially Responsible Investment (SRI)

The SRI expresses sustainable development objectives in investment decisions by adding Environmental, Social and Governance (ESG) criteria in addition to the traditional financial criteria.

SRI thus aims to balance economic performance and social and environmental impact by financing companies and public entities which contribute to sustainable development whatever their business sector. By influencing the governance and behaviour of stakeholders, SRI promotes a responsible economy.

#### **Evaluation by ESG criteria (Source: Amundi)**

	Index	Parent index
Overall Rating	7.79	6.82
Environment	7.09	6.72
Social	5.59	5.11
Governance	6.04	5.72

Parent index: MSCI WORLD

#### **ESG** criteria

The criteria are extra-financial criteria used to assess the Environmental, Social and Governance practices of companies.

Environmental, Social, and Governance risks and opportunities are posed by large scale trends (e.g. climate change, resource scarcity, demographic shifts) as well as by the nature of the company's operations.

Scores are on a 0-10 scale, with 10 being the best.

**"E" for Environment** (Climate Change, Natural Resources, Pollution & Waste and Environmental Opportunities)

**"S" for Social** (Human Capital, Product Liability, Stakeholder Opposition and Social Opportunities)

"G" for Governance (Corporate Governance and Corporate Behavior)

Source: Raw ESG datas for companies are provided by MSCI

### **Carbon footprint**

### Carbon footprint: carbon emissions per euro million invested

Total carbon portfolio footprint (Index/Parent index) : Index Parent Index 42.50 54.92



Parent index : MSCI WORLD

#### Carbon footprint

This indicator measures the portfolio's carbon emissions in metric tonnes of carbon equivalent (tCO2e) per euro million invested.

This is an indicator of the emissions generated by investment in this portfolio.

### Definition of scopes :

- Scope 1 : all emissions that arise directly from sources that are owned or controlled by the company.
- Scope 2: all indirect emissions generated by the purchase or production of electricity, steam or heat.
- Scope 3: All other indirect emissions, upstream and downstream of the value chain. For reasons of data robustness, Amundi has chosen to use emissions from activities upstream of Scope 3 Source: Trucost EEI-O model (input/output model extended to the Trucost environment).

Source: The carbon emissions data is supplied by Trucost. It corresponds to companies' annual emissions expressed in tCO2e, which covers the six greenhouse gases defined in the Kyoto protocol whose emissions are converted into global warming potential (GWP) in CO2 equivalent.

### **ISR Label**









# Principal characteristics (Source : Amundi)

Fund structure	ICAV Irish
UCITS compliant	UCITS
Management Company	Amundi Ireland Limited
Administrator	HSBC Securities Services (Ireland) DAC
Custodian	HSBC Continental Europe
Independent auditor	PRICEWATERHOUSECOOPERS
Share-class inception date	06/07/2023
Date of the first NAV	15/05/2020
Share-class reference currency	USD
Classification	-
Type of shares	Accumulation
ISIN code	IE00016PSX47
Minimum investment to the secondary market	1 Share(s)
Frequency of NAV calculation	Daily
Management fees and other administrative or operating costs	0.18%
Minimum recommended investment period	5 years
Fiscal year end	December
ISA and SIPP Eligible	-
Primary Market Maker	

### Listing data (source : Amundi)

Place	Hours	CCY	Mnemo	<b>Bloomberg Ticker</b>	Bloomberg iNAV	Reuters RIC	Reuters iNAV
Deutsche Börse	-	EUR	MWOP	MWOP GY	ISADW	MWOP.DE	ISADW=BNPP
Deutsche Börse	-	USD	MWOR	MWOR GY	IMWOPUIV	MWOPUSD.DE	IMWOPUSDINAV=SOLA
Borsa Italiana	-	EUR	<b>ESGWO</b>	ESGWO IM	ISADW	ESGWO.MI	ISADW=BNPP
Six Swiss Exchange	-	USD	<b>ESGWO</b>	ESGWO SW	IMWOPUIV	ESGWO.S	-

# Contact

ETF	Sal	es	con	tact
-----	-----	----	-----	------

France & Luxembourg	+33 (0)1 76 32 65 76
Germany & Austria	+49 (0) 800 111 1928
Italy	+39 02 0065 2965
Switzerland (German)	+41 44 588 99 36
Switzerland (French)	+41 22 316 01 51
United Kingdom	+44 (0) 20 7 074 9598
UNITED KINGDOM (Instit)	+44 (0) 800 260 5644
Netherlands	+31 20 794 04 79
Nordic countries	+46 8 5348 2271
Hong Kong	+65 64 39 93 50
Spain	+34 914 36 72 45

### **ETF Capital Markets contact**

 Téléphone
 +33 (0)1 76 32 19 93

 Bloomberg IB Chat
 Capital Markets Amundi ETF

 Capital Markets Amundi HK ETF

ETF Market Makers contact

 BNP Paribas
 +33 (0)1 40 14 60 01

 Kepler Cheuvreux
 +33 (0)1 53 65 35 25

# Amundi contact

Amundi ETF 90 bd Pasteur CS 21564 75 730 Paris Ceo

75 730 Paris Cedex 15 - France **Hotline:** +33 (0)1 76 32 47 74 info-etf@amundi.com

Facilities Agent Amundi (UK) Limited 41 Lothbury - London EC2R 7HF - United Kingdom







### **Index Providers**

THE SUB-FUND IS NOT SPONSORED, ENDORSED, SOLD OR PROMOTED BY MSCI INC. ("MSCI"), ANY OF ITS AFFILIATES, ANY OF ITS INFORMATION PROVIDERS OR ANY THIRD PARTY INVOLVED IN, OR RELATED TO, COMPILING OR CREATING ANY MSCI INDEX (COLLECTIVELY, THE "MSCI PARTIES"). THE MSCI INDICES ARE THE EXCLUSIVE PROPERTY OF MSCI AND ARE SERVICE MARKS OF MSCI OR ITS AFFILIATES. THE MSCI INDICES ARE THE EXCLUSIVE PROPERTY OF MSCI AND ARE SERVICE MARKES OF MSCI OR ITS AFFILIATES. THE MSCI INDICES ARE THE EXCLUSIVE PROPERTY OF MSCI AND ARE SERVICE MARKES OF MSCI OR ITS AFFILIATES ARE THE LICENSES OF IMPLIED, TO THE ISSUER OR OWNERS OF THIS SUB-FUND OR ANY OTHER PERSON OR ENTITY REGARDING THE ADVISABILITY OF INVESTING IN SUBFUNDS GENERALLY OR IN THIS PARTICULAR SUB-FUND OR THE ABILITY OF ANY MSCI INDEX TO TRACK CORRESPONDING STOCK MARKET PERFORMANCE. MSCI OR ITS AFFILIATES ARE THE LICENSORS OF CERTAIN TRADEMARKS, SERVICE MARKS AND TRADE NAMES AND OT THE MSCI OR THE MSCI PARTIES HAS ANY OBLIGATION TO TAKE THE NEEDS OF THE AMUNDI, THIS SUB-FUND OR THIS SUB-FUND'S UNITHOLDERS OR ANY OTHER PERSON OR ENTITY INTOCONSIDERATION IN DETERMINING, COMPOSING OR CALCULATING THE MSCI INDICES. NONE OF THE MSCI PARTIES IS RESPONSIBLE FOR OR HAS PARTICIPATED IN DETERMINATION OF THE TIMING OF, PRICES AT, OR QUANTITIES OF THIS SUB-FUND TO BE ISSUED OR IN THE DETERMINATION OR CALCULATION OF THE EQUATION BY OR THE CONSIDERATION INTO WHICH THIS SUB-FUND IS REDEEMABLE. FURTHERMORE, NONE OF THE MSCI PARTIES IS RESPONSIBLE FOR OR HAS PARTICIPATED IN INFORMATION, FOR INCLUSION IN OR FOR USE IN THE CALCULATION OF THE MSCI INDICES FOM SOURCES THAT MSCI CONSIDERS RELIABLE, NONE OF THE MSCI SHALL OBTAIN INFORMATION FOR INCLUSION IN OR FOR USE IN THE CALCULATION OF THE MSCI INDICES FOM SOURCES THAT MSCI CONSIDERS RELIABLE, NONE OF THE MSCI PARTIES WARRANTS OR GUARANTEES THE ORIGINALITY, ACCURACY AND/OR THE COMPLETENESS OF ANY MSCI INDEX OR ANY OTHER PERSON OR ENTITY IN CONNECTION WITH THE MSCI PARTIES HEREBY E

#### Important information

This document is provided for information purposes only and does not constitute a recommendation, a solicitation, an offer, advice or an invitation to purchase or sell any units or shares of the fund (FCP), collective employee fund (FCPE), SICAV, SICAV sub-fund or SICAV investing primarily in real estate (SPPICAV) (collectively, "the Funds") described herein and should in no case be interpreted as such. This document is not a contract or commitment of any form. Information contained in this document may be altered without notice. The management company accepts no liability whatsoever, whether direct or indirect, that may arise from the use of information contained in this document. The information contained in this document is disclosed to you on a confidential basis and shall not be copied, reproduced, modified, translated or distributed without the prior written approval of the management company, to any third person or entity in any country or jurisdiction which would subject the management company or any of the funds, to any registration requirements within these jurisdictions or where it might be considered as unlawful. Not all of the funds are systematically registered in all jurisdictions of all investors. Investment involves risk. The past performances shown in this document, and simulations based on these, do not guarantee future results, nor are they reliable indicators of future performance. The value of an investment in units or shares of the funds may fluctuate according to market conditions and cause the value of an investment to go up or down. As a result, fund investors may lose all or part of the capital originally invested. All potential investors in the funds are advised to ascertain whether such an investment is compatible with the laws to which they are subject and the tax implications of such an investment prior to investing, and to familiarise themselves with the legal documents in force for each fund. Concerning mandates, this document is a part of the periodic statement of the managemen

This document is designed exclusively for institutional, professional, qualified or sophisticated investors and distributors. It is not meant for the general public or private clients of any jurisdiction or those qualified as "US Persons'. Approved investors in regard to the European Union are those which are defined as "Professional" investors in Directive 2004/39/EC of 21 April 2004 "MiFID" or, as the case may be, as defined under each local legislation and, insofar as the offer in Switzerland is concerned, "qualified investors" as set forth in the federal Law on Collective Investments (LPCC), the Ordinance on collective investments of 22 November 2006 (OPCC) and the FINMA 08/8 Circular regarding the legislation on collective investments of 20 November 2008. This document shall not, under any circumstance, be sent within the European Union to non "Professional" investors as defined by the MFI or under each local legislation, or in Switzerland to those investors which are not defined as "qualified investors" in the applicable law and regulations.

Certain information ©2021 MSCI ESG Research LLC. Reproduced by permission. Although Amundi information providers, including without limitation, MSCI ESG Research LLC and its affiliates (the "ESG Parties"), obtain information (the "Information") from sources they consider reliable, none of the ESG Parties warrants or guarantees the originality, accuracy and/or completeness, of any data herein and expressly disclaim all express or implied warranties, including those of merchantability and fitness for a particular purpose. The Information may only be used for your internal use, may not be reproduced or redisseminated in any form and may not be used as a basis for, or a component of, any financial instruments or products or indices. Further, none of the Information can in and of itself be used to determine which securities to buy or sell or when to buy or sell them. None of the ESG Parties shall have any liability for any errors or omissions in connection with any data herein, or any liability for any direct, indirect, special, punitive, consequential or any other damages (including lost profits) even if notified of the possibility of such damages.

